### REMOTE CONTROLLED DEMINING MACHINE

## ATTACHMENTS

MODEL	300/TD - 250	300/FD - 250
Head type	Demining Tiller	Demining Flail
Working width (mm)	2500	2500
Total width (mm)	3125	3198
Weight (Kg)	3800	3150
Rotor diameter (mm)	885	960
No. picks/teeth type G/3+STC/3/FP+BAZ	62+2+4	-
No. flails	-	36

MODEL	200/U/SONIC - 200	200/U/SONIC - 210	200/U/SONIC - 225
Head type	Forestry Mulcher	Forestry Mulcher	Forestry Mulcher
Working width (mm)	2064	2150	2304
Total width (mm)	2464	2560	2704
Weight (Kg)	2450	2550	2650
Rotor diameter (mm)	500	500	500
Max shredding diameter (mm)	350	350	350
No. teeth type C/3+C/3/SS	42+2	44+2	46+2

MODEL	200/S - 200	200/S - 225	300/SC
Head type	Forestry Tiller	Forestry Tiller	Stump Cutter
Working width (mm)	2080	2320	1450
Total width (mm)	2420	2662	1050
Weight (Kg)	2950	3162	2100
Rotor diameter (mm)	590	590	1020
Max working depth (mm)	300	300	1000
Max shredding diameter (mm)	300	300	500
No. teeth type B/3+C/3/SS	74+4	82+4	-
M/1+M/2+M/3+M/4	-	-	24+4+24+4

MODEL	DOZER BLADE
Blade width (mm)	2400
Moldboard height (mm)	970
Blade angle	± 15°
Blade tilt	± 10°
Weight (Kg)	1400

Data refers to machine as standard set-up. Options may have reflects on weights and dimensions he technical data in this catalogue may be altered without prior notice.








# Remote Controlled Demining Machine

fae-group.com

PT-300 D:MINE

### DEMINING VEHICLE


Roads, paths, agricultural areas, and forested areas that have been planted with land mines: the FAE Demining line is aimed at NGOs, armed forces and other demining operators that work to reclaim dangerous areas for civil use. The PT-300 D:Mine is a middle class demining machine certified with the demining tiller 300/TD and with a demining flail 300/FD according to the T&E Protocol Machines (30/06/2009), CWA/15044:2009 and HRN 1142:2009 to clear antipersonnel-mines (AP) and antitank-mines (AT).




### **APPLICATIONS:**

Mechanical clearance tasks with hazardous areas containing anti-personnel and anti-tank mines. Ground preparation for manual demining. Technical survey tasks. Vegetation clearance for BAC (Battle area clearance operations) to allow the detection and disposal of unexploded ordnances (UXO)

DIMENSION



A Overall length without demining head 4950 mm **B** Transport lenght with 300/TD attachment on groundand winch 6500 mm



C Max height 2700 mm D Overall tracks width 2360 mm (660 pads) E See attachements table

### **REMOTE CONTROLLED TRACKED CARRIERS**


### **PT-300 D:MINE**

### Demining vehicle.

The PT-300 D:Mine mechanical demining asset is operated via remote control from a significant distance for the safety of the operator. It works in the toughest conditions, including rough terrain, steep slopes up to 45°, swampy land, and areas with dense vegetation. Some of its main technical features include a super sturdy structure with an oscillating undercarriage, large track pads for optimum

#### MULTI-TASKING

There are several attachments available including the fixed-tooth demining tiller, the demining flail head with chains and hammers, the vegetation cutter (mulchers with the exclusive Sonic technology) and the dozer blade.



TECHNOLOGICAL



The ergonomic remote control with a large 3.5" display makes it possible to safely manage all vehicle and head functions. The transmission frequency at 2.4 GHz ensures optimal connection at a safe distance.

### MAIN OPTIONS





Rear winch with 6 t pulling power

360° view cameras system and I/R for night vision



mobility, the high-performing CAT C7.1 Acert engine, and a lower operating weight. The ergonomic remote control makes it possible to safely perform all functions. The carrier can also be equipped with other types of FAE attachments like forestry mulchers, tillers, stump cutters, or dozer blades.



302 hp CAT ENGINE TIER 4 FINAL / STAGE V



It has the flexibility and reliability of one of the world's most widely used six-cylinder engines. The Caterpillar C7.1 Tier 4 Final/Stage V engine delivers 302 hp, and 275 hp with the Tier 3/Stage III version. It offers superior performance and a global support network.

The frame was built to withstand extreme stress. The undercarriage was designed for maximum performance. The technology of the oscillating undercarriage provides better impact absorption and

### SOLID

manoeuvrability.

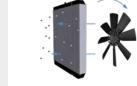
Dozer Blade (Optional)

The PT-300 D:Mine's electronically managed hydrostatic transmission is the perfect solution for optimal power transmission and long-term reliability. Innovative functions like Load Control and Floating ensure high efficiency in any condition. The I/R day and night vison system allows to operate it at a safety distance with the assistance of 360° video images with cameras in the front, rear, left and right sides.



Vegetation cutter 200/U/SONIC





Operator cabin for non demining operations

**Proportional and reversible** radiator fan

#### OPTIONS

Rear winch - rated towing capacity: 6t	Service light (service package)
Chain guides	Oil top-off pump (service package)
Rock guards	Cab (full optional)
Proportional and reversible radiator fan	Custom color
Pre-heating system for engine and hydraulic oil	

TECHNICAL DATA	PT-300 D:MINE TIER 3 / STAGE III A	PT-300 D:MINE TIER 4F / STAGE V
Engine Gross Power	275 hp	302 hp
Engine Emission	U.S. EPA Tier 3 / EU Stage III A	U.S. EPA Tier 4 Final / EU Stage V
Travel Pumps	2 - EP control – 78 cc - Danfoss	2 - EP control – 78 cc - Danfoss
Travel Motors	2 - HY control – 80 cc - Danfoss	2 - HY control – 80 cc - Danfoss
Max Travel Pressure	420 Bar	420 Bar
Attachment Pump	1 - EP control – 130 cc - Danfoss	1 - EP control – 147 cc - Danfoss
Max Mulcher Pressure	350 Bar	350 Bar
Hydraulic Oil Tank Capacity	320 L	320 L
Fuel Tank Capacity	380 L	380 L
DEF AdBlue® Tank	-	16 L
Track Chain	171 Pitch - Lubricated - Berco	171 Pitch - Lubricated - Berco
Lower Rollers	6 + 6 Single Flange + 3 + 3 Double Flange	6 + 6 Single Flange + 3 + 3 Double Flange
Carrier Rollers	2 + 2	2 + 2
Voltage	24 volt	24 volt
Max forward speed	6,5 Km/h	6,5 Km/h
Max reverse speed	6,5 Km/h	6,5 Km/h
Gradeability	45° vertical, 35° lateral	45° vertical, 35° lateral
Operating weight	10830 Kg (std equipment, 660 mm pads SG)	11080 Kg (std equipment, 660 mm pads SG)
Ground Pressure	0,34 Kg/cm2 (std equipment / 660 mm pads SG / 300/TD-250 Rotor G/3)	0,35 Kg/cm2 (std equipment / 660 mm pads SG / 300/TD-250 Rotor G/3)

Data refers to machine as standard set-up. Options may have reflects on weights and dimensions. The technical data in this catalogue may be altered without prior notice.